



POWERED WALKIE STRADDLE STACKER

BIG JOE S22

SINGLE AND TWO-STAGE MAST MODELS

STANDARD EQUIPMENT

- Integral Battery: 24 volt system + 240volt charger
- ▲ Adjustable straddles.
- Infinitely variable speed operation for tight turning in close quarters.
- Ergonomic handle with safety reversing switch and horn.
- Removable one-piece power head cover allows for easy maintenance.
- Battery discharge indicator,
 Emergency power disconnect.
- Key switch to limit access to approved personnel.

OPTIONAL EQUIPMENT

- S22-62R Fork over configuration available.
- Optional battery upgrades.



PERMANENT MAGNET DRIVE MOTOR

Lithium-ion battery ensures that PMDC motor delivers long run times of continuous operation on a single charge through a Zapi 24v infinitely variable travel controller.

HYDRAULICS

Permanent magnet pump motor and hard chrome lift cylinder provide smooth lifting and lowering. Pump unit includes DC motor, solenoid, and gear pump.

ELECTRICAL CONTROLS

Curtis travel control offers a smooth drive. Quick disconnect EPD power cut off and battery discharge indicator - standard.

PERFORMANCE SPECIFICATIONS

CAPACITY:

1000kg @ 600mm Load Centre

SPEED:

VARIABLE TRAVEL:

5.5 km/h empty - 4 km/h loaded **LIFT**:

0.2 m/s empty - 0.1m/s loaded **LOWERING**:

0.1 m/s empty - 0.1 m/s loaded

TYRES/WHEELS

Drive: \$\psi 210x70 polyurethane **Stability:** \$\psi 100x50 polyurethane **Tandem Load:** (2) \$\psi 100x50 polyurethane.

FORK DIMENSIONS

Standard fork: 1070mm long x 102mm wide x 38mm thick.

STRADDLE LEGS

76mm wide with Inside dimension adjustable to: 965mm – 1270mm in 102mm increments.

RELATED SOLUTIONS

NARROW AISLE RACKING

Leverage productivity of this forklift with the space saving efficiency of our Narrow Aisle design.

Contact us to discuss.

CORE STRENGTH: FRAME + MAST

S22 - MONO MAST

S22 features welded rigid steel chassis for extra durability and adjustable forks on ITA style carriage. Non-telescoping mono mast has single lifting chain and adjustable mast rollers.

Adjustable straddle legs are ideal for work in tightly racked aisles.

Four-position adjustment allows for pre-set outrigger dimensions to fit various sized pallets.

Fully enclosed wheel guard and flush mounted axles prevent damage during normal use.

TWO-STAGE MAST

S22-96/116 Models come with a telescoping high-visibility mast and inner rails, a clear view Plexiglass mast guard, dual lifting chains, and adjustable mast rollers. Chrome plated lift cylinder provides smooth lift/ lower operation.



TILLER ARM CONTROLS

Offset steering arm provides full line of sight for stacking in aisles narrow as 1524mm. Ergonomic handle with all controls for safe operation with either hand. Wrap around guard, horn, reverse switch, thumb control – standard.

SERVICEABILITY

Removable 1-piece power head cover allows easy maintenance.

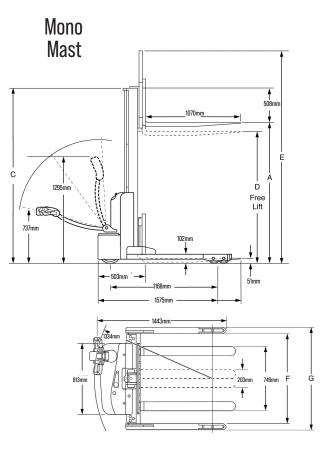


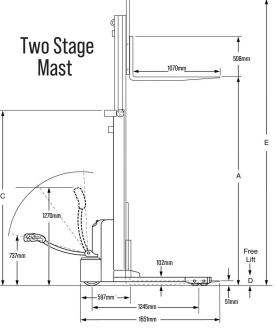
L 134 234

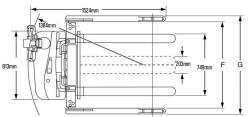
issequipment.com.au

DIMENSIONS

BIG JOE S22 | POWERED WALKIE STRADDLE STACKER





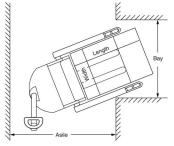


Aisle Guide

S22-62- Right Angle Stacking

Load	Load Length				
Width	915mm	1016mm	1220mm		
915mm	1455	1455	1455		
1016mm	1461	1488	1488		
1220mm	1600	1600	1600		
	11000				

For ease of use add 203mm to aisle dimension listed



Aisle dimensions listed above assume the minimum bay width to be straddle OD plus 127mm (64mm on each either side of straddle leg). Straddle OD is the load width plus 203mm. Truck perform ance may vary due to application requirements' and changes in model design.

Add 99mm to aisle for models S22-96 and S22-116 with two stage telescopic masts.

Model #	Mast	3	Cool Height	Free Lift	Ext Height w/LBR	Adjustable Straddle		³ Weight		
						Leg 102mm ID	Increments OD	Complete		
		Α	С	D	E	F	G			
1000 Capacity @ 600mm Load Center ITA Class II Fork Carriage										
S22-62	Mono	1575	1943	1422	2496	965-1270	1118-1422	544		
S22-96	Two Stage	2438	1842	0	3353	965-1270	1118-1422	658		
S22-116	Two Stage	2946	2096	0	3861	965-1270	1118-1422	680		

³ Complete weight includes truck, battery and charger

